


Request to Abandon a Death Case

Notes:

- Electronic death cases cannot be removed or deleted, but abandoning a case will disable it.
 Therefore, all unregistered electronic case that cannot be completed should be assigned the status of "Abandoned."
- Registered cases cannot be abandoned and must be voided by the Division of Statistical Registries.
- This function can be performed by medical facilities/ Coroner /ME offices.
- 1. In the Death Registration Menu, go to the Other Links section and click on the Request to Abandon/Void Tab.



2. The Abandon/Void page will display.

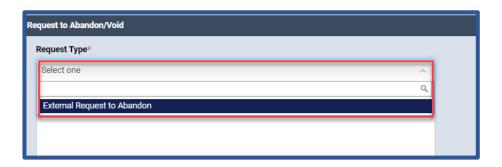


Page | 1 Version 1.0



Request to Abandon a Death Case

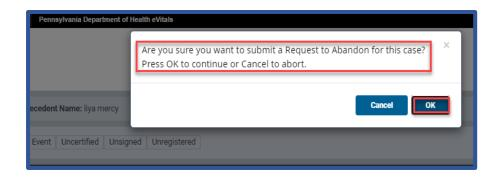
3. From the dropdown menu, select External Request to Abandon.



4. Enter the reason for Requesting to abandon this case and click the Save button.



5. The Abandon Case dialog box appears, asking you if you are sure, you want request to abandon the case. Click the OK button to proceed with abandoning the case.



Page | 2 Version 1.0

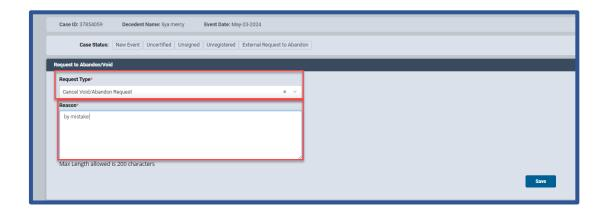


Request to Abandon a Death Case

6. In the case status bar, the status will update to reflect that an external request to abandon has been made.



7. At any time, you can select Cancel Void/Abandon Requests from the dropdown menu if you mistakenly request to abandon the case and type the reason why you must cancel Void/Abandon.



Page | 3 Version 1.0