#### Pennsylvania's Master Plan for Higher Education Building the Roadmap to Increase Postsecondary Attainment in the Commonwealth, 2022-2032

Tanya I. Garcia, Ph.D. Acting Deputy Secretary and Commissioner for Postsecondary and Higher Education

September 8, 2021



#### The Pennsylvania Department of Education is grateful to the Lumina Foundation for supporting the update to Pennsylvania's Master Plan for Higher Education

This work was made possible through the support of Lumina Fund for Policy Acceleration, a sponsored project of Rockefeller Philanthropy Advisors





Show where Pennsylvania is right now

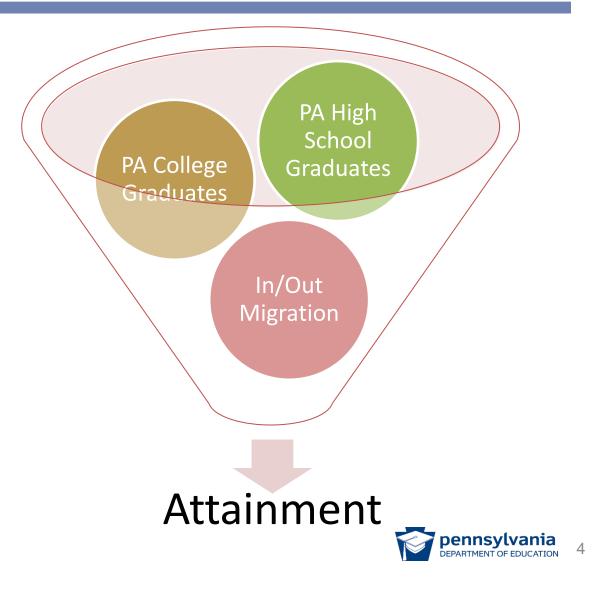
 Determine where we need to go to increase postsecondary attainment



#### Defining Postsecondary Attainment

Attainment refers to the educational levels of state residents.

Attainment is made up of the number of PA high school graduates, learners earning postsecondary credentials in PA, and migration in and out of state



#### Pennsylvania's Postsecondary Attainment Goal

### Goal:

### 60 percent of the population ages 25-64 hold a postsecondary degree or industry recognized credential by 2025, with a particular focus on closing attainment gaps for historically underrepresented populations

Source: Pennsylvania State Board of Education. Postsecondary Attainment Goal. July 11, 2018. https://www.stateboard.education.pa.gov/Documents/About%20the%20Board/Board%20Actions/2018/Attainment%20Goal%20Memo.pdf



The National Race for Attainment

# 50.7% 54.3% 55.9% 56.6% PA NY MD NJ

## The District of Columbia, Puerto Rico, and 28 other states have postsecondary attainment rates that are higher than Pennsylvania's

*Source*: Lumina Foundation, *A Stronger Nation: Learning Beyond High School Builds American Talent*. 2021. https://luminafoundation.org/stronger-nation/report/2021/#/progress/state/PA



#### Pennsylvania by the Numbers

<b>77%</b> Asians	46%	50%	35%	34%	
Asians	Whites	Native American	Blacks	Latinx	
Ш	18-24 year olds enrolled in postsecondary (2019)				
	18-24 year olds enrolled in postsecondary (2019)				

ment	65%	47%	37%	30%	<b>24%</b>		
ttain	Asians	Whites	Native American	Blacks	Latinx		
Ā		25–64-year-olds with	64-year-olds with a postsecondary credential of value (2019)				

### Not all Pennsylvanians are on a path to economic self-sufficiency and intergenerational wealth creation

*Source*: Lumina Foundation, *A Stronger Nation: Learning Beyond High School Builds American Talent*. 2021. https://luminafoundation.org/stronger-nation/report/2021/#/progress/state/PA



Pennsylvania by the Numbers

# **1,068,137** Pennsylvanians ages 25-64 with some college, no credential

# **22%** Pennsylvanians ages 25-64 enrolled in postsecondary

Source: Lumina Foundation, A Stronger Nation: Learning Beyond High School Builds American Talent. 2021. Integrated Postsecondary Education Data System, 12-month Enrollment, 2018-2019.



#### Pennsylvania's Challenges

A declining high school population with greater racial, ethnic, income, and geographic diversity



Postsecondary institutions built for enrolling a high school population that is in decline



A changing economy increasingly dependent on individuals with postsecondary credentials



#### Pennsylvania's To Do List



#### Cultivate "homegrown" talent



Attract talent grown elsewhere to live and work here



Make our postsecondary institutions talent development engines





Pennsylvan Increase	unless it both:				
Credential	Increases	in order to: Frase Equity while:			
<b>Completion</b> (Strategic Priority 1)	College Affordability (SP3) and Increases Transparency on the Value of Postsecondary Credentials (SP5)	Erase Equity Gaps by Race, Ethnicity, Income, Age, Gender, and Geography (SP2)	Innovating and Redesigning Postsecondary Institutions for Today's Learners (SP4)		60% by 2025

*Note*: The Master Plan for Higher Education Table of Contents, which includes these five strategic priorities, was approved by the Pennsylvania State Board of Education Council of Higher Education on January 13, 2021.





- 1) What are your reactions to this information?
- 2) What is needed to increase postsecondary attainment by 2025?



#### **Background Materials**





• Lumina Foundation, A Stronger Nation

• Western Interstate Commission for Higher Education, *Knocking on the College Door* 

Colorado and Texas Master Plans



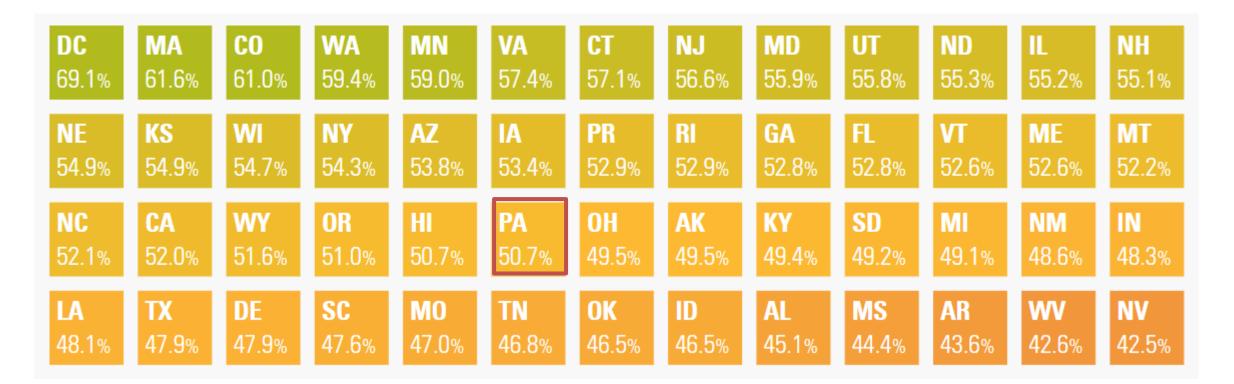
#### National Postsecondary Attainment Rates

40% ATTAINMENT 60% GOAL 51.9% U.S. ATTAINMENT AK ME 52.6% VT 52.6% NY MA WA MT ND MN WI МІ 59.4% 52.2% 55.3% 59.0% 55.2% 54.7% 54.3% 52.99 61.6% 46.5% WY IN NJ СТ NV IA PA 56.6% 42.5% 49.2% 48.3% 49.5% CA CO KY VA UT NE MO WV MD 61.0% 54.9% 55.9% 55.8% 47.0% 42.6% 47.9% AZ NM KS AR ΤN NC SC DC 53.8% 48.6% 54.9% 43.6% 46.8% 69.1% **OK** LA MS AL GA 44.4% 52.8% 46.5% 45.1% TX FL PR 52.8% 52.9%

At 50.7%, Pennsylvania has a lower overall postsecondary attainment rate than most of its neighboring states



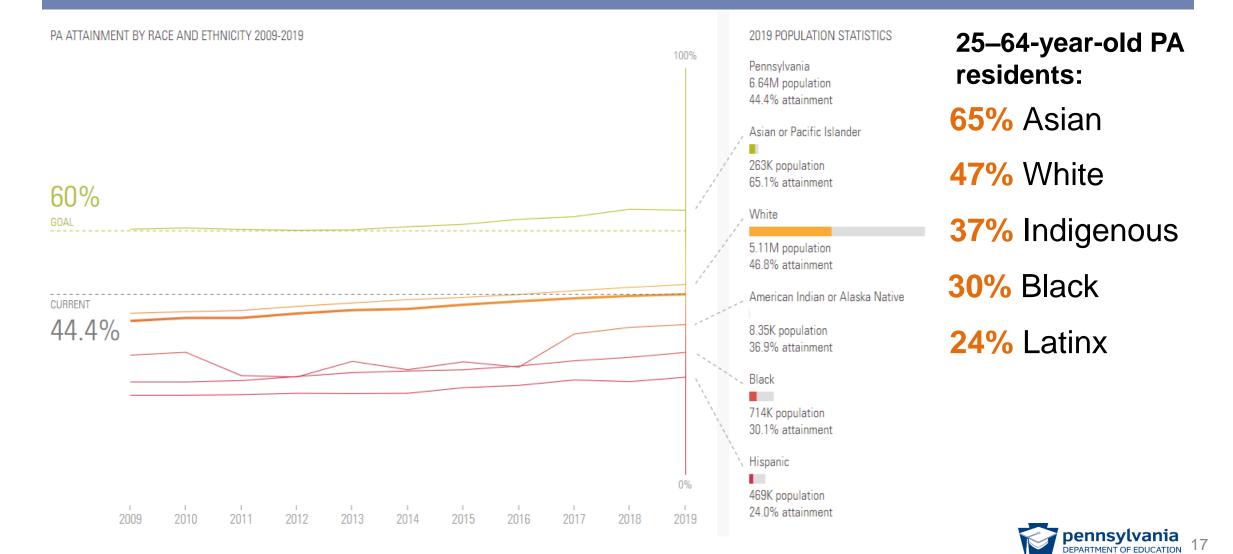
#### National Postsecondary Attainment Rates



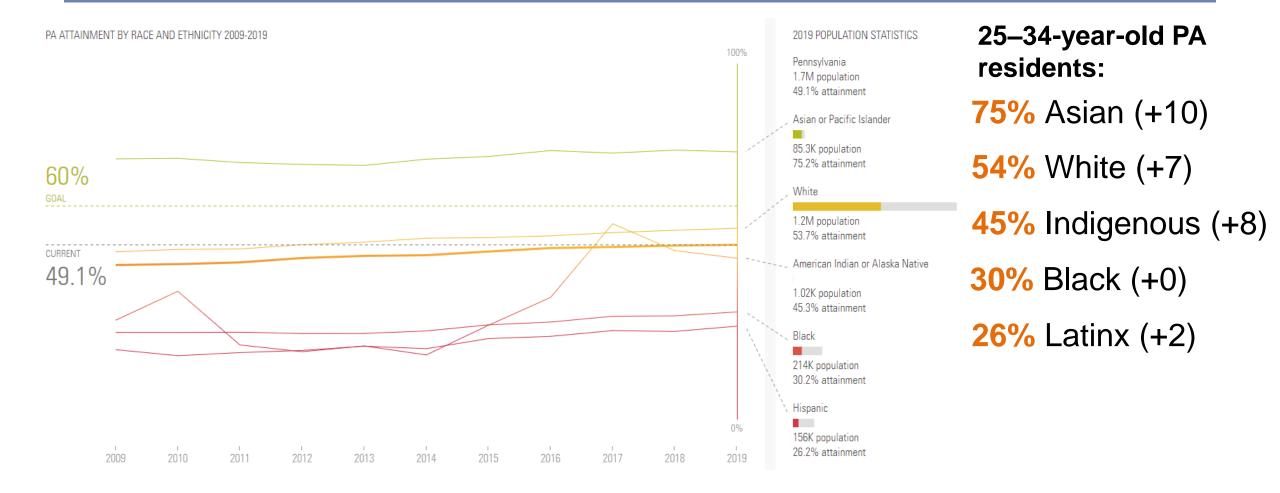
The District of Columbia, Puerto Rico, and 28 other states have postsecondary attainment rates that are higher than Pennsylvania's



#### Postsecondary Attainment by Race/Ethnicity in Pennsylvania

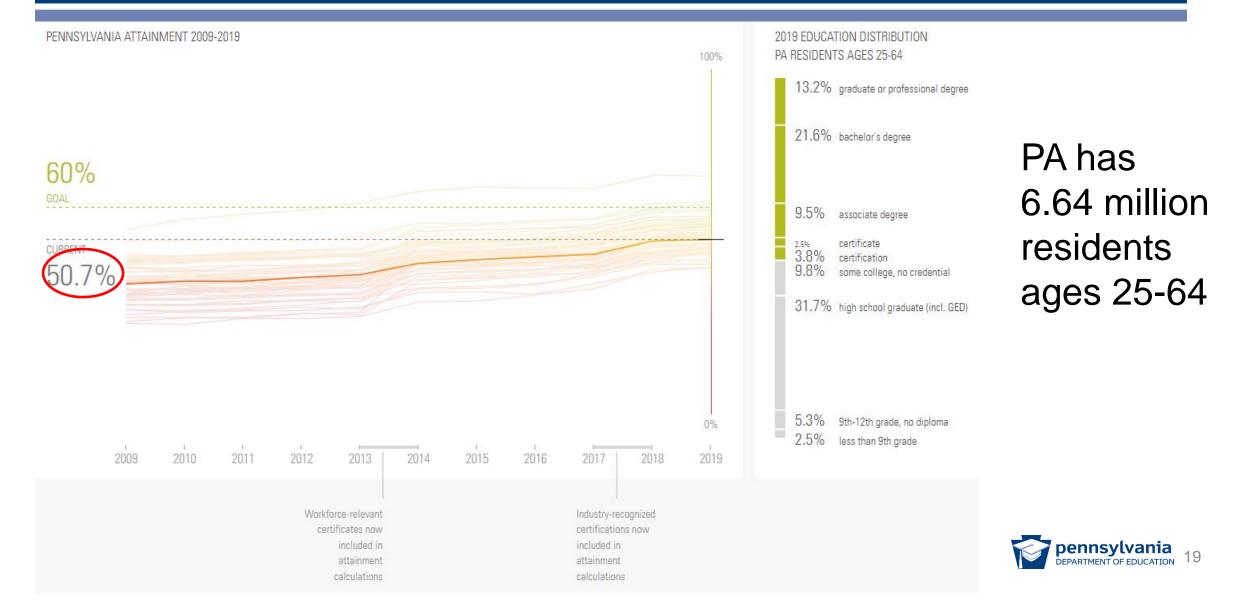


#### Postsecondary Attainment by Race/Ethnicity in Pennsylvania

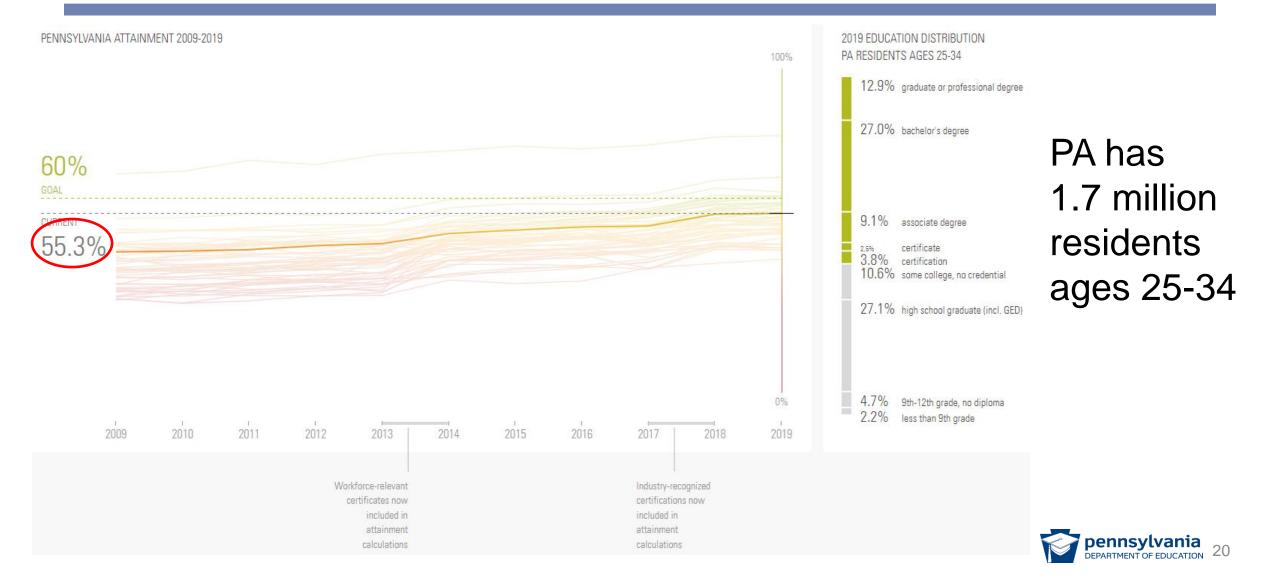




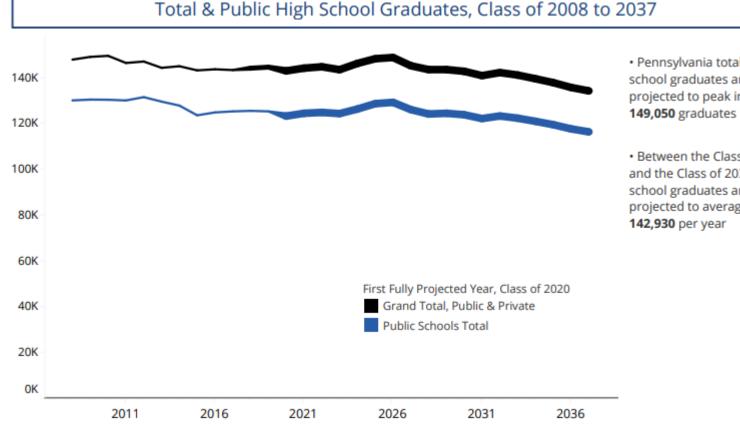
#### Educational Levels in Pennsylvania



#### Educational Levels in Pennsylvania



#### Projections of Pennsylvania High School Graduates



Western Interstate Commission for Higher Education




- Pennsylvania total high school graduates are projected to peak in 2026 at
- Between the Class of 2018 and the Class of 2037, high school graduates are projected to average

Within this decline, the proportion of White public high school graduates will continue to decrease, while the proportion of public high school graduates who are Latinx, Black, Asian, and from two or more races will increase. pennsylvania DEPARTMENT OF EDUCATION

#### Inspiration for Pennsylvania's Master Plan

Texas Higher Education Strategic Plan: 2015-2030



**Colorado** Rises

#CORises masterplan.highered.colorado.gov Colorado Commission on Higher Education Master Plan Published August 2017 The master plans from Colorado and Texas informed Pennsylvania's



By 2030, at least 60 percent of Texans ages 25-34 will have a certificate or degree.

